

Arms Trade Treaty: Status of Gender Participation

Background



CSP5 Mandate

'[T]he ATT Secretariat should report to CSPs on overall **progress** among **delegations** in achieving **gender balance**' (see paragraph 22(a)(ii) of the CSP5 Final Report)

Interpretation of the CSP5 mandate

- Progress?
- Delegations?
- Gender balance?

Methodology



Sources of data

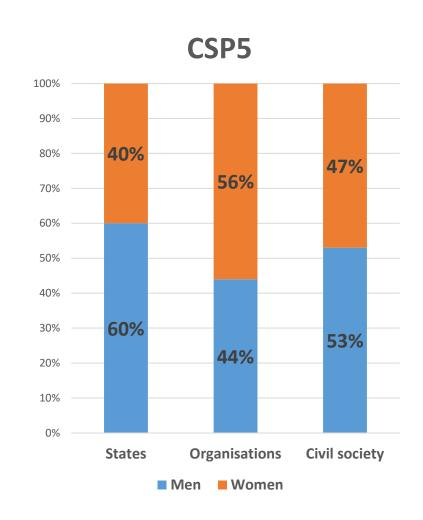
- Lists of participants
- Registration records

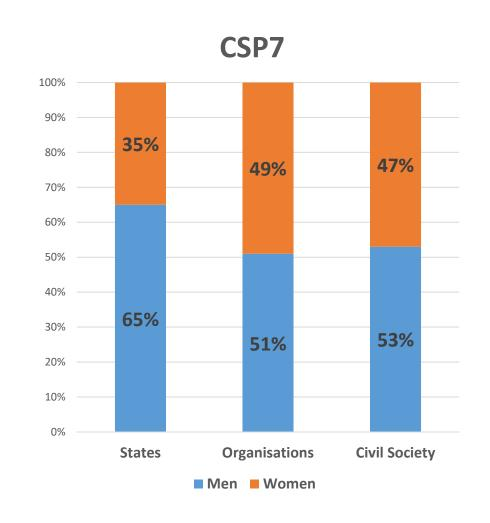
Data limitations

- Migration to new website in 2018
- Registration only required for CSPs
- Designation of 'Mr' and 'Ms'/'Mrs' introduced in 2018

Gender balance among delegates (in %)

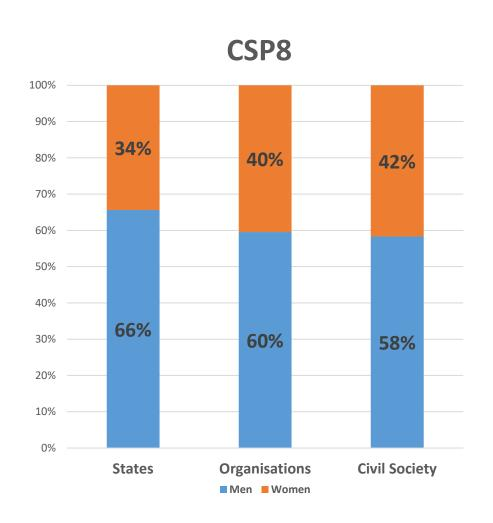


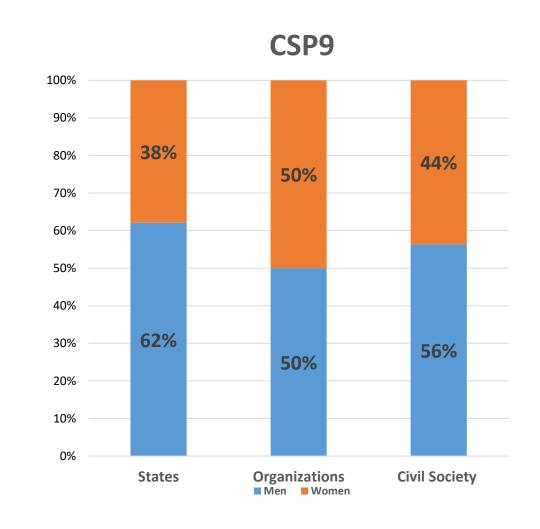




Gender balance among delegates (in %)



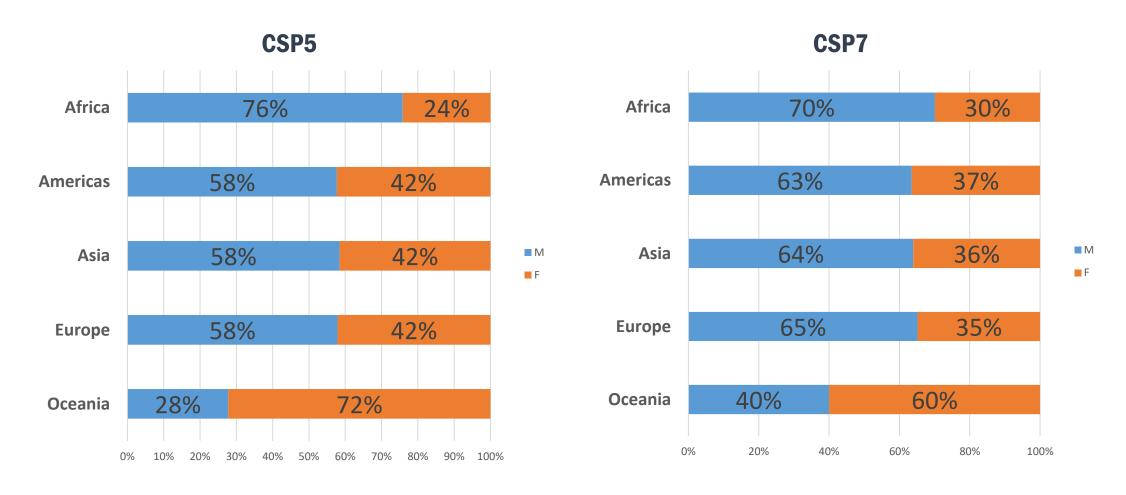




Gender balance among State delegates 🔼

ARMS
TRADE
TREATY

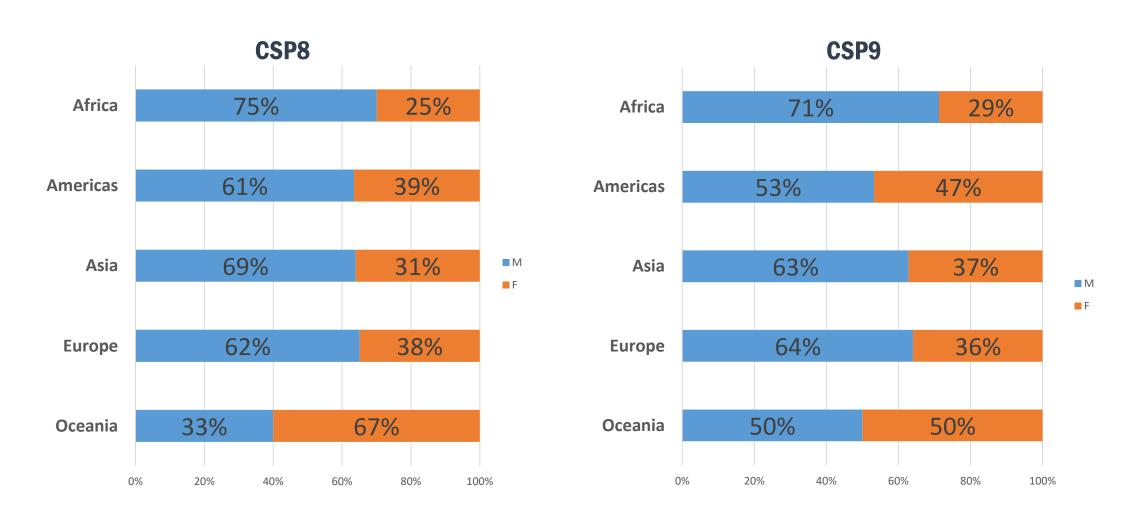
By region (in %)



Gender balance among State delegates 🔼

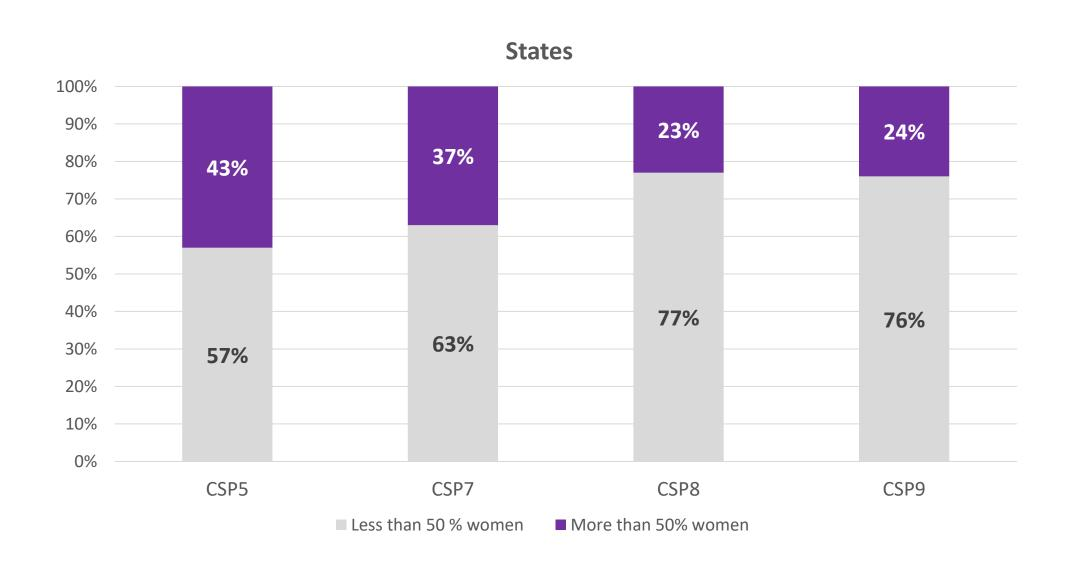


By region (in %)



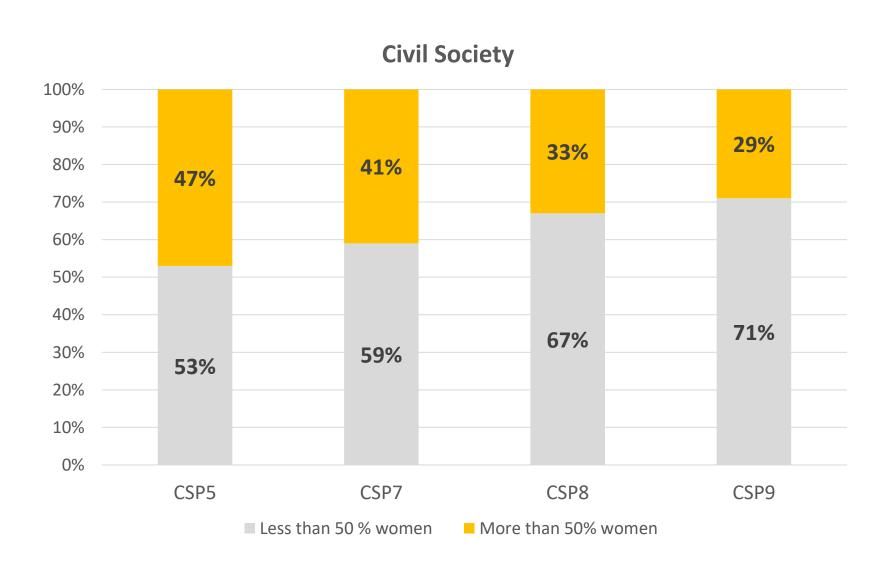
Participation: by no. of delegations (by %)





Participation: by no. of delegations (by %)





Gender balance among delegations (States)



CSP5		
States	No.	%
No women (100% men)	28	27%
50% women/50% men	14	14%
100% women (No men)	11	11%

CSP7		
States	No.	%
No women (100% men)	25	25%
50% women/50% men	12	12%
100% women (No men)	8	8%

CSP8		
States	No.	%
No women (100% men)	27	26%
50% women/50% men	16	16%
100% women (No men)	10	10%

CSP9		
States	No.	%
No women (100% men)	31	28%
50% women/50% men	11	10%
100% women (No men)	7	6%

Gender balance among delegations (Organizations and civil society)



CSP5		
Organizations	No.	%
No women (100% men)	3	38%
50% women/50% men	0	0%
100% women (No men)	1	13%
Civil society	No.	%
No women (100% men)	38	45%
50% women/50% men	8	9%
100% women (No men)	26	31%

CSP7		
Organizations	No.	%
No women (100% men)	1	14%
50% women/50% men	1	14%
100% women (No men)	0	0%
Civil society	No.	%
No women (100% men)	42	55%
50% women/50% men	6	8%
100% women (No men)	19	25%

Gender balance among delegations (Organizations and civil society)

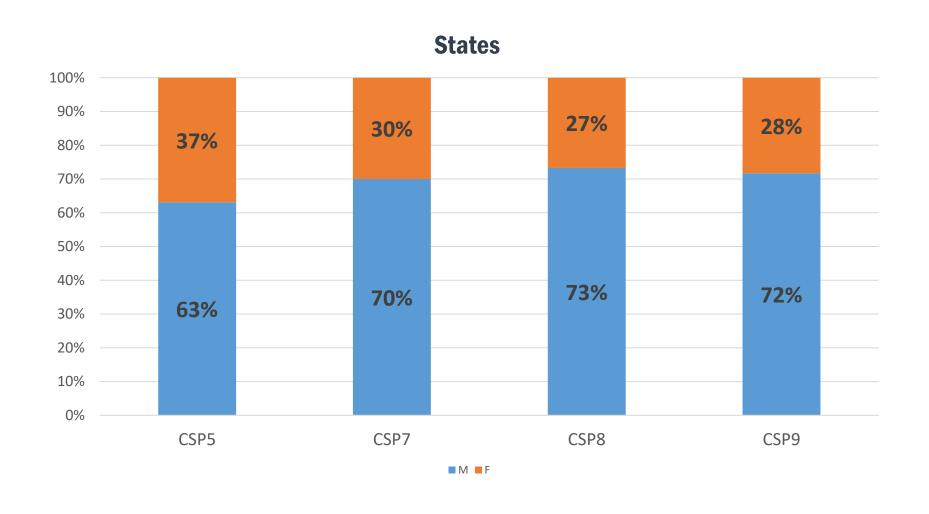


CSP8		
Organizations	No.	%
No women (100% men)	2	22%
50% women/50% men	1	11%
100% women (No men)	0	0%
Civil society	No.	%
No women (100% men)	41	48%
50% women/50% men	9	10%
100% women (No men)	25	29%

CSP9		
Organizations	No.	%
No women (100% men)	2	22%
50% women/50% men	2	22%
100% women (No men)	1	11%
Civil society	No.	%
No women (100% men)	42	53%
50% women/50% men	11	14%
100% women (No men)	19	24%

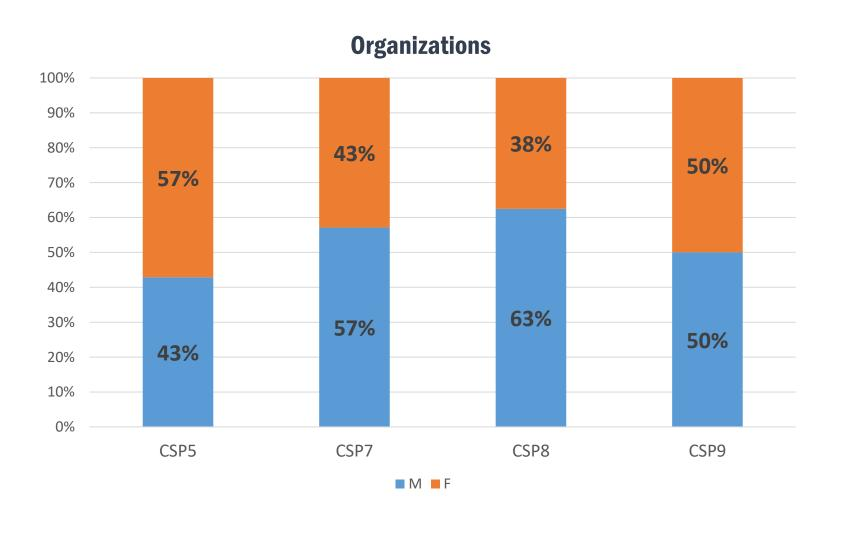
Heads of delegation (in %)





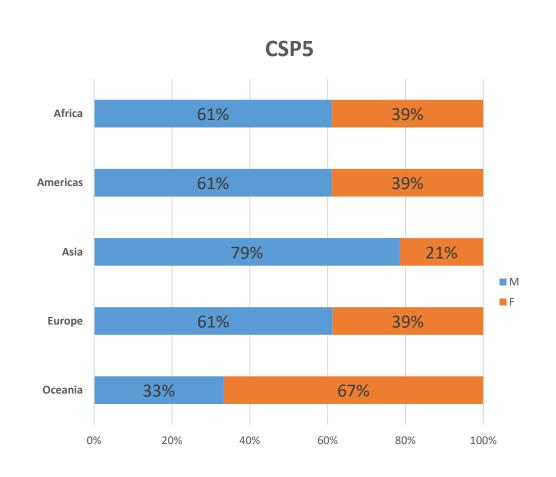
Heads of delegation (in %)

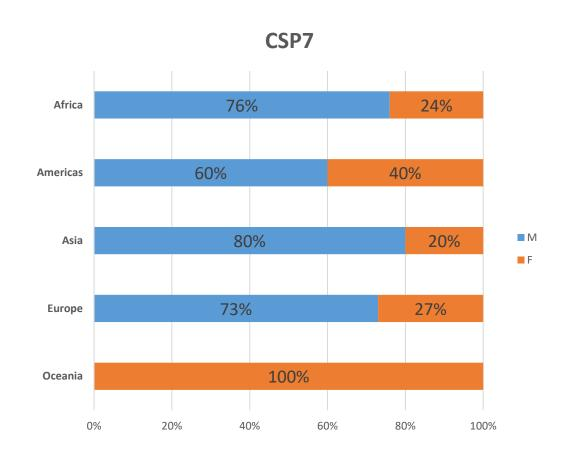




Heads of delegation: States By region (in %)



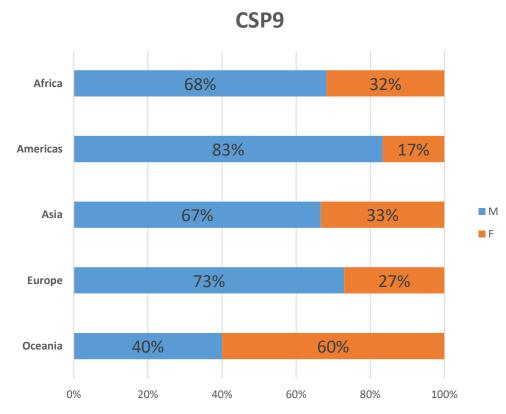




Heads of delegation: States By region (in %)









End